

### WINTER- 2019 Examinations Model Answer

Page 1 of 28

Subject Code: 22327

- Important suggestions to examiners:
- 1) The answers should be examined by key words and not as word-to-word as given in the model answer scheme.
- 2) The model answer and the answer written by candidate may vary but the examiner may try to assess the understanding level of the candidate.
- 3) The language errors such as grammatical, spelling errors should not be given more importance. (Not applicable for subject English and communication skills)
- 4) While assessing figures, examiner may give credit for principle components indicated in a figure. The figures drawn by candidate and model answer may vary. The examiner may give credit for any equivalent figure drawn.
- 5) Credits may be given step wise for numerical problems. In some cases, the assumed constant values may vary and there may be some difference in the candidate's answers and model answer.
- 6) In case some questions credit may be given by judgment on part of examiner of relevant answer based on candidate understands.
- 7) For programming language papers, credit may be given to any other program based on equivalent concept.

| .1   | Attempt any FIVE of the following10 Marks  |        |                             |                |  |  |  |
|------|--|--------|-----------------------------|----------------|--|--|--|
| a)   | List any two Thermal Power Station in Maharashtra with their installed capacity. |        |                             |                |  |  |  |
| Ans: | (Any Two power plant name expected or any equivalent: 1 Mark each, Total 2 Mark) |        |                             |                |  |  |  |
|      |  |        |                             |                |  |  |  |
|      |  | Sr.No. | Name of Thermal Power Plant | Plant Capacity |  |  |  |
|      |  | 1      | Koradi                      | 1100 MW        |  |  |  |
|      |  | 2      | Nashik                      | 910 MW         |  |  |  |
|      |  | 3      | Chandrapur                  | 2340 MW        |  |  |  |
|      |  | 4      | Parali                      | 1130 MW        |  |  |  |
|      |  | 5      | Bhusawal                    | 920 MW         |  |  |  |
|      |  | 6      | Paras                       | 500 MW         |  |  |  |
|      |  | 7      | Khaparkheda                 | 1340 MW        |  |  |  |
|      |  | 8      | TATA (Trombay)              | 1400 MW        |  |  |  |
|      |  | 9      | Dhahanu (Thane)             | 500 MW         |  |  |  |
|      |  | 10     | Wardha                      | 135 MW         |  |  |  |
|      |  | 11     | Amravati                    | 2700 MW        |  |  |  |
|      |  | 12     | Jindal (Ratnagiri)          | 1200 MW        |  |  |  |



| Su   | bject Code: 223           | WINTER– 2019 Examinations<br>27 <u>Model Answer</u> Pa          | ge 2 of 28    |
|------|---------------------------|---|---------------|
| b)   |                           | o applications of solar energy.                                 |               |
| Ans: | Solar energy<br>equivaler | y can be used directly or indirectly for following applications | or any        |
|      | equivale                  | ( Any Two applications expected: 1 Mark each, T                 | otal 2 Marks) |
|      | 1.                        | For street lighting.  |               |
|      | 2.                        | For road Traffic, signaling system.                             |               |
|      | 3.                        | For railway Traffic signaling system.                           |               |
|      | 4.                        | For lifting water with the help of solar pumps.                 |               |
|      | 5.                        | In satellite solar energy is used.                              |               |
|      | 6.                        | In weather monitoring System.                                   |               |
|      | 7.                        | Lighting in remote place area.(Off grid)                        |               |
|      | 8.                        | Solar cells are used in watches and calculator.                 |               |
|      | 9.                        | Solar mobile charger.   |               |
|      | 10.                       | For radio and Television set.                                   |               |
|      | 11.                       | Solar blinker and road divider.                                 |               |
|      | 12.                       | Solar mini cars are under development.                          |               |
|      | 13.                       | Solar cooker.   |               |
|      | 14.                       | Solar water heater.   |               |
|      | 15.                       | Solar dryer for crops.  |               |
|      | 16.                       | Solar furnace   |               |
|      | 17.                       | Solar distillation  |               |
|      | 18.                       | Space heating of building                                       |               |
|      |                           |   |               |
| c)   | List out maje             | or wind farms in India.   |               |
| Ans: | Major wind                | farms in India or any equivalent:                               |               |
|      |                           | ( Any Two wind farms expected: 1 Mark each, T                   | otal 2 Marks) |
|      | S.Nc                      | Major wind farms in India                                       |               |
|      | 1                         | Dhalgaon Wind farm of Sangli, Maharashtra,                      |               |



### WINTER-2019 Examinations Model Answer

| Su   | bject Code: 22327 | Model Answer  | Page 3 of 28            |
|------|-------------------|---|-------------------------|
|      | 2                 | Vankusawade Wind Park in Satara, Maharashtra,                   |                         |
|      | 3                 | Vaspet Wind farm of Maharashtra,                                |                         |
|      | 4                 | Brahmanvel Wind Farm Dhule, Maharashtra                         |                         |
|      | 5                 | Tuppadahalli Wind Farm, Chitradurga , Karnataka                 |                         |
|      | 6                 | Beluguppa Wind Park in Andhra Pradesh.                          |                         |
|      | 7                 | Anantapur Wind Park in Andhra Pradesh.                          |                         |
|      | 8                 | Muppandal Wind farm Kanyakumari, Tamil Nadu                     |                         |
|      | 9                 | Jaisalmer Wind Park, Rajasthan                                  |                         |
|      | 10                | Damanjodi Wind Farm, Odisha                                     |                         |
|      |                   |   |                         |
| d)   | U U               | d and National grid.  |                         |
| Ans: | i) State Grid Sys |   | (1 Marks)               |
|      |                   | the major generating stations in state are interconnected to ea | ch other through        |
|      |                   | on line, it forms a state grid system                           |                         |
|      | ii) National Grid | ·   | (1 Marks)               |
|      |                   | grids are interconnected to each other through transmission li  | ne; it forms a national |
|      | grid syster       | n   |                         |
| e)   | Name the main     | parts of solar power plant.                                     |                         |
| Ans: | Main parts of s   | olar power plant:-  | (2 Marks)               |
|      | 1. So             | lar panel (PV cell panel)                                       |                         |
|      | 2. Ch             | narge controller  |                         |
|      | 3. Sto            | orage battery   |                         |
|      | 4. In             | verter  |                         |
|      | 5. Ste            | ep up transformer   |                         |
|      |                   | OR Student may write  |                         |



|   | ge 4 of 28<br>( <b>2 Marks)</b><br>se) |
|---|--|
| <ol> <li>Concentrator</li> <li>Receiver</li> <li>Transport-storage (a portion of the thermal energy is stored for later us</li> <li>Steam generator (Heat exchanger)</li> <li>Condenser</li> <li>Steam turbine</li> </ol> | 、                                      |
| <ol> <li>Receiver</li> <li>Transport-storage (a portion of the thermal energy is stored for later us</li> <li>Steam generator (Heat exchanger)</li> <li>Condenser</li> <li>Steam turbine</li> </ol>                       | se)                                    |
| <ol> <li>Transport-storage (a portion of the thermal energy is stored for later us</li> <li>Steam generator (Heat exchanger)</li> <li>Condenser</li> <li>Steam turbine</li> </ol>   | se)                                    |
| <ul><li>4. Steam generator (Heat exchanger)</li><li>5. Condenser</li><li>6. Steam turbine</li></ul>   | se)                                    |
| <ol> <li>Condenser</li> <li>Steam turbine</li> </ol>  |  |
| 6. Steam turbine  |  |
|   |  |
| 7. Alternator   |  |
|   |  |
| f) Classify hydro power plant on the basis of availability of water head.   |  |
| Ans: Classification the hydro-electric plants According to availability of Head of  | Water:                                 |
|   | /lark )                                |
|   | laik j                                 |
| 1. Very high head power plant   |  |
| <ol> <li>2. High head power plant</li> <li>3. Medium head power plant</li> </ol>  |  |
| 4. Low head power plant   |  |
| OR  |  |
| 1. High head power plant  |  |
| 2. Medium head power plant  |  |
| 3. Low head power plant   |  |
|   |  |
| g) List any two large hydro power plants in Maharashtra with their capacity.  |  |
| Ans: Hydro-electric power stations in Maharashtra or equivalent:-   |  |
| ( Any Two plants expected : 1 Mark each, Total : 2 Ma   | .rks)                                  |
| List of large hydro power plants in Maharashtra   |  |
| S.No Location Capacity  |  |
| 1 Koyana 1960MW   | _                                      |
| 2 Ghatghar Dam 250MW  | _                                      |
| 3 Bhira (TATA) 150 MW   | 4                                      |
| 4 Mulshi Dam 150MW  |  |
| Student may write following location  |  |
| 5 Bhira Tail Race 80 MW   | _                                      |



Subject Code: 22327

### MAHARASHTRA STATE BOARAD OF TECHNICAL EDUCATIOD (Autonomous) (ISO/IEC-27001-2005 Certified)

### WINTER- 2019 Examinations Model Answer

Page 5 of 28

| 6       Bhivapuri (TATA)       72 MW         7       Khopoli (TATA)       72 MW         8       Tillari       60 MW         9       Pench project       53 MW         10       Bhandara       34 MW         11       Dudhgaon       24 MW         12       Chadholi (Warana)       16 MW         13       Jayakwadi       12 MW         14       Paithon/Ujiani       12 MW         15       Veer       9 MW         16       Bhatghar       16 MW         17       Vaitarana Dam       1.5 MW         18       Eldary       22.5 MW         19       Radhanagri       4.8 MW         20       Paitan       12 MW         21       Pawan       10 MW         22       Panshet       8 MW         23       Varasgoan       8 MW         24       Kanher       4 MW         25       Bhatsa       15 MW         26       Dhom       2 MW         27       Manikdoh       6 MW         28       Yeotshwar       0.075 MW         29       Dimbhe       5 MW <td are="" cobsing="" practices<="" safe="" th="" the=""><th>Su</th><th></th><th><u></u></th><th></th><th></th></td>   | <th>Su</th> <th></th> <th><u></u></th> <th></th> <th></th>              | Su           |                               | <u></u>                        |                 |  |
|---|---|--------------|-------------------------------|--------------------------------|-----------------|--|
| 8       Tillari       60 MW         9       Pench project       53 MW         10       Bhandara       34 MW         11       Dudhgaon       24 MW         12       Chadholi(Warana)       16MW         13       Jayakwadi       12 MW         14       Paithon/Ujiani       12 MW         15       Veer       9 MW         16       Bhatghar       16 MW         17       Vaitarana Dam       1.5 MW         18       Eldary       22.5 MW         19       Radhanagri       4.8 MW         20       Paitan       12 MW         21       Pawan       10 MW         22       Panshet       8 MW         23       Varasgoan       8 MW         24       Kanher       4 MW         25       Bhatsa       15 MW         26       Dhom       2 MW         27       Manikdoh       6 MW         28       Yeoteshwar       0.075 MW         29       Dimbhe       5 MW         Store         (Antempt any THREE of the following         12 Marks         a) Describe any fo   |   | 6            | Bhivapuri (TATA)              | 72 MW                          |                 |  |
| 9       Pench project       53 MW         10       Bhandara       34 MW         11       Dudhgaon       24 MW         12       Chadholi(Warana)       16MW         13       Jayakwadi       12 MW         14       Paithon/Ujjani       12 MW         15       Veer       9 MW         16       Bhatghar       16 MW         17       Vaitarana Dam       1.5 MW         18       Eldary       22.5 MW         19       Radhanagri       4.8 MW         20       Paitan       12 MW         21       Pawan       10 MW         22       Panshet       8 MW         23       Varasgoan       8 MW         24       Kanher       4 MW         25       Bhatsa       15 MW         26       Dhom       2 MW         27       Manikdoh       6 MW         28       Yeoteshwar       0.075 MW         29       Dimbhe       5 MW         S MW         Attempt any THREE of the following         Attempt any THREE of the following         29       Dimbhe       5 MW   |   | 7            | Khopoli (TATA)                | 72 MW                          |                 |  |
| 10       Bhandara       34 MW         11       Dudhgaon       24 MW         12       Chadholi(Warana)       16MW         13       Jayakwadi       12 MW         14       Paithon/Ujjani       12 MW         15       Veer       9 MW         16       Bhatghar       16 MW         17       Vaitarana Dam       1.5 MW         18       Eldary       22.5 MW         19       Radhanagri       4.8 MW         20       Paitan       12 MW         21       Pawan       10 MW         22       Panshet       8 MW         23       Varasgoan       8 MW         24       Kanher       4 MW         25       Bhatsa       15 MW         26       Dhom       2 MW         27       Manikdoh       6 MW         28       Ycoteshwar       0.075 MW         29       Dimbhe       5 MW         Output: Section any four safe practices for Hydro Power Plants.         Ans:       Following are the safe practices:-       (Any four point expected: 1 Mark each, Total : 4 Marks)         1.       The Personal Protective Equipment (PPE) / protective devices made available for indiv  |   | 8            | Tillari                       | 60 MW                          |                 |  |
| Q.2       Attempt any THREE of the following       24 MW         Q.2       Attempt any THREE of the following       12 Marks         Ans:       Following are the safe practices:-       1 Mark each, Total : 4 Marks)         1.       The Personal Protective Equipment (PPE) / protective devices made available for individual or collective use of the workers likely to be affected by the hazards of the workplace or process.         2.       Not to allow any worker to work in an unsafe condition, nor with unsafe  |   | 9            | Pench project                 | 53 MW                          |                 |  |
| Q.2       Attempt any THREE of the following       12 Marks         Q.2       Attempt any THREE of the following       12 Marks         Q.2       Attempt any THREE of the following       12 Marks         North Collective Equipment (PPE)       5 MW         10       Thark each, Total : 4 Marks)         11       The Personal Protective Equipment (PPE)         12       Chadholi(Warana)         13       Jayakwadi         14       Paithon/Ujjani         15       Veer         9       MW         16       Bhatghar         16       Bhatghar         16       Bhatghar         17       Vaitarana Dam         15       MW         20       Paitan         21       Pawan         23       Varasgoan         8       MW         24       Kanher         4       MW         25       Bhatsa         26       Dhom         27       Manikdoh         6       MW         29       Dimbhe         5       MW         29       Dimbhe         20       Image and anoge and anoge anoge anoge a  |   | 10           | Bhandara                      | 34 MW                          |                 |  |
| Q.2       Attempt any THREE of the following       2 MW         Q.2       Attempt any THREE of the following       2 MW         Q.2       Attempt any THREE of the following       12 Marks         Attempt are the safe practices for Hydro Power Plants.       5 MW         Attempt any TOP point expected: 1 Mark each, Total : 4 Marks)       1. The Personal Protective Equipment (PPE) / protective devices made available for individual or collective use of the workers likely to be affected by the hazards of the workplace or process.         2. Not to allow any worker to work in an unsafe condition, nor with unsafe   |   | 11           | Dudhgaon                      | 24 MW                          |                 |  |
| 14       Paithon/Ujjani       12 MW         15       Veer       9 MW         16       Bhatghar       16 MW         17       Vaitarana Dam       1.5 MW         18       Eldary       22.5 MW         19       Radhanagri       4.8 MW         20       Paitan       12 MW         21       Pawan       10 MW         22       Panshet       8 MW         23       Varasgoan       8 MW         24       Kanher       4 MW         25       Bhatsa       15 MW         26       Dhom       2 MW         27       Manikdoh       6 MW         28       Yeoteshwar       0.075 MW         29       Dimbhe       5 MW         I2 Marks         a)       Describe any four safe practices for Hydro Power Plants.         Attempt any THREE of the following         I2 Marks         a)       Describe any four safe practices for Hydro Power Plants.         Attempt any THREE of the following         I2 Marks         I Marks         I Dimbhe         I Marks <td c<="" th=""><th></th><th>12</th><th>Chadholi(Warana)</th><th>16MW</th><th></th></td>  | <th></th> <th>12</th> <th>Chadholi(Warana)</th> <th>16MW</th> <th></th> |              | 12                            | Chadholi(Warana)               | 16MW            |  |
| 14       Paithon/Ujjani       12 MW         15       Veer       9 MW         16       Bhatghar       16 MW         17       Vaitarana Dam       1.5 MW         18       Eldary       22.5 MW         19       Radhanagri       4.8 MW         20       Paitan       12 MW         21       Pawan       10 MW         22       Panshet       8 MW         23       Varasgoan       8 MW         24       Kanher       4 MW         25       Bhatsa       15 MW         26       Dhom       2 MW         27       Manikdoh       6 MW         28       Yeoteshwar       0.075 MW         29       Dimbhe       5 MW         I2 Marks         a)       Describe any four safe practices for Hydro Power Plants.         Attempt any THREE of the following         I2 Marks         a)       Describe any four safe practices for Hydro Power Plants.         Attempt any THREE of the following         I2 Marks         I Marks         I Dimbhe         I Marks <td c<="" th=""><th></th><th>13</th><th>Jayakwadi</th><th>12 MW</th><th></th></td>  | <th></th> <th>13</th> <th>Jayakwadi</th> <th>12 MW</th> <th></th>       |              | 13                            | Jayakwadi                      | 12 MW           |  |
| 0.2       Attempt any THREE of the following       12 Marks         0.2       Attempt any THREE of the following       12 Marks         1       The Paractices for Hydro Power Plants.         Ans:       Following are the safe practices:         0       Attempt any Three of the workers likely to be affected by the hazards of the workplace or process.         2.       Not to allow any worker to work in an unsafe condition, nor with unsafe   |   | 14           | -                             | 12 MW                          |                 |  |
| Q. 2       Attempt any THREE of the following       12 Marks         a)       Describe any four safe practices for Hydro Power Plants.         Ans:       Following are the safe practices:-         (Any four point expected: 1 Mark each, Total : 4 Marks)         1. The Personal Protective Equipment (PPE) / protective devices made available for individual or collective use of the workers likely to be affected by the hazards of the workplace or process.         2. Not to allow any worker to work in an unsafe condition, nor with unsafe  |   | 15           |                               | 9 MW                           |                 |  |
| 18       Eldary       22.5 MW         19       Radhanagri       4.8 MW         20       Paitan       12 MW         21       Pawan       10 MW         22       Panshet       8 MW         23       Varasgoan       8 MW         24       Kanher       4 MW         25       Bhatsa       15 MW         26       Dhom       2 MW         27       Manikdoh       6 MW         28       Yeoteshwar       0.075 MW         29       Dimbhe       5 MW         Image: Second Sec |   | 16           | Bhatghar                      | 16 MW                          |                 |  |
| 19       Radhanagri       4.8 MW         20       Paitan       12 MW         21       Pawan       10 MW         22       Panshet       8 MW         23       Varasgoan       8 MW         24       Kanher       4 MW         25       Bhatsa       15 MW         26       Dhom       2 MW         27       Manikdoh       6 MW         28       Yeoteshwar       0.075 MW         29       Dimbhe       5 MW <b>Q.2</b> Attempt any THREE of the following <b>12 Marks a</b> practices for Hydro Power Plants. <b>Ans:</b> Following are the safe practices:-         (Any four point expected: 1 Mark each, Total : 4 Marks)         1. The Personal Protective Equipment (PPE) / protective devices made available for individual or collective use of the workers likely to be affected by the hazards of the workplace or process.         2. Not to allow any worker to work in an unsafe condition, nor with unsafe   |   | 17           | Vaitarana Dam                 | 1.5 MW                         |                 |  |
| Q       Paitan       12 MW         21       Pawan       10 MW         22       Panshet       8 MW         23       Varasgoan       8 MW         24       Kanher       4 MW         25       Bhatsa       15 MW         26       Dhom       2 MW         27       Manikdoh       6 MW         28       Yeoteshwar       0.075 MW         29       Dimbhe       5 MW <b>Q. 2</b> Attempt any THREE of the following <b>12 Marks a</b> ) Describe any four safe practices for Hydro Power Plants. <b>Ans:</b> Following are the safe practices:-         (Any four point expected: 1 Mark each, Total : 4 Marks)         1. The Personal Protective Equipment (PPE) / protective devices made available for individual or collective use of the workers likely to be affected by the hazards of the workplace or process.         2. Not to allow any worker to work in an unsafe condition, nor with unsafe   |   | 18           | Eldary                        | 22.5 MW                        |                 |  |
| Q.2       Attempt any THREE of the following       12 Marks         Attempt any four safe practices for Hydro Power Plants.       10 Marks         Ans:       Following are the safe practices:-         (Any four point expected: 1 Mark each, Total : 4 Marks)       1. The Personal Protective Equipment (PPE) / protective devices made available for individual or collective use of the workers likely to be affected by the hazards of the workplace or process.         2. Not to allow any worker to work in an unsafe condition, nor with unsafe  |   | 19           | Radhanagri                    | 4.8 MW                         |                 |  |
| 22       Panshet       8 MW         23       Varasgoan       8 MW         24       Kanher       4 MW         25       Bhatsa       15 MW         26       Dhom       2 MW         27       Manikdoh       6 MW         28       Yeoteshwar       0.075 MW         29       Dimbhe       5 MW    Q. 2 Attempt any THREE of the following 12 Marks          a) Describe any four safe practices for Hydro Power Plants.       Ans:    Following are the safe practices:-  (Any four point expected: 1 Mark each, Total : 4 Marks) 1. The Personal Protective Equipment (PPE) / protective devices made available for individual or collective use of the workers likely to be affected by the hazards of the workplace or process. 2. Not to allow any worker to work in an unsafe condition, nor with unsafe   |   | 20           | Paitan                        | 12 MW                          |                 |  |
| 23       Varasgoan       8 MW         24       Kanher       4 MW         25       Bhatsa       15 MW         26       Dhom       2 MW         27       Manikdoh       6 MW         28       Yeoteshwar       0.075 MW         29       Dimbhe       5 MW <b>Q.2</b> Attempt any THREE of the following <b>12 Marks attempt any THREE of the following 12 Marks Attempt any THREE of the following Dimbhe 12 Marks Attempt out safe practices: (Any four point expected: 1 Mark each, Total : 4 Marks) 1.</b> The Personal Protective Equipment (PPE) / protective devices made availabl   |   | 21           | Pawan                         | 10 MW                          |                 |  |
| 24       Kanher       4 MW         25       Bhatsa       15 MW         26       Dhom       2 MW         27       Manikdoh       6 MW         28       Yeoteshwar       0.075 MW         29       Dimbhe       5 MW    Q. 2 Attempt any THREE of the following 12 Marks          a) Describe any four safe practices for Hydro Power Plants.         Ans:       Following are the safe practices:-         (Any four point expected: 1 Mark each, Total : 4 Marks)         1. The Personal Protective Equipment (PPE) / protective devices made available for individual or collective use of the workers likely to be affected by the hazards of the workplace or process.         2. Not to allow any worker to work in an unsafe condition, nor with unsafe   |   | 22           | Panshet                       | 8 MW                           |                 |  |
| 25       Bhatsa       15 MW         26       Dhom       2 MW         27       Manikdoh       6 MW         28       Yeoteshwar       0.075 MW         29       Dimbhe       5 MW         Q. 2         Attempt any THREE of the following         12 Marks         a) Describe any four safe practices for Hydro Power Plants.         Ans:         Following are the safe practices:-         (Any four point expected: 1 Mark each, Total : 4 Marks)         1. The Personal Protective Equipment (PPE) / protective devices made available for individual or collective use of the workers likely to be affected by the hazards of the workplace or process.         2. Not to allow any worker to work in an unsafe condition, nor with unsafe  |   | 23           | Varasgoan                     | 8 MW                           |                 |  |
| 26       Dhom       2 MW         27       Manikdoh       6 MW         28       Yeoteshwar       0.075 MW         29       Dimbhe       5 MW         Q. 2         Attempt any THREE of the following         12 Marks         a Describe any four safe practices for Hydro Power Plants.         Ans:         Following are the safe practices:-         (Any four point expected: 1 Mark each, Total : 4 Marks)         1. The Personal Protective Equipment (PPE) / protective devices made available for individual or collective use of the workers likely to be affected by the hazards of the workplace or process.         2. Not to allow any worker to work in an unsafe condition, nor with unsafe   |   | 24           | Kanher                        |                                |                 |  |
| 27       Manikdoh       6 MW         28       Yeoteshwar       0.075 MW         29       Dimbhe       5 MW <b>Q. 2</b> Attempt any THREE of the following <b>12 Marks any Four safe practices for Hydro Power Plants. Attempt any four safe practices for Hydro Power Plants. Ans: Following are the safe practices: (Any four point expected: 1 Mark each, Total : 4 Marks) 1.</b> The Personal Protective Equipment (PPE) / protective devices made available for individual or collective use of the workers likely to be affected by the hazards of the workplace or process.         2. Not to allow any worker to work in an unsafe condition, nor with unsafe  |   | 25           |                               |                                |                 |  |
| 28       Yeoteshwar       0.075 MW         29       Dimbhe       5 MW         Q. 2       Attempt any THREE of the following       12 Marks         a)       Describe any four safe practices for Hydro Power Plants.       12 Marks         Ans:       Following are the safe practices:-       (Any four point expected: 1 Mark each, Total : 4 Marks)         1.       The Personal Protective Equipment (PPE) / protective devices made available for individual or collective use of the workers likely to be affected by the hazards of the workplace or process.         2.       Not to allow any worker to work in an unsafe condition, nor with unsafe   |   |              |                               |                                |                 |  |
| 29       Dimbhe       5 MW         Q. 2       Attempt any THREE of the following       12 Marks         a)       Describe any four safe practices for Hydro Power Plants.         Ans:       Following are the safe practices:-         (Any four point expected: 1 Mark each, Total : 4 Marks)         1.       The Personal Protective Equipment (PPE) / protective devices made available for individual or collective use of the workers likely to be affected by the hazards of the workplace or process.         2.       Not to allow any worker to work in an unsafe condition, nor with unsafe   |   |              |                               |                                |                 |  |
| Q. 2       Attempt any THREE of the following       12 Marks         a)       Describe any four safe practices for Hydro Power Plants.         Ans:       Following are the safe practices:- <ul> <li>(Any four point expected: 1 Mark each, Total : 4 Marks)</li> <li>1. The Personal Protective Equipment (PPE) / protective devices made available for individual or collective use of the workers likely to be affected by the hazards of the workplace or process.</li> <li>2. Not to allow any worker to work in an unsafe condition, nor with unsafe</li> </ul>  |   |              |                               |                                |                 |  |
| <ul> <li>a) Describe any four safe practices for Hydro Power Plants.</li> <li>Ans: Following are the safe practices:-         <ul> <li>(Any four point expected: 1 Mark each, Total : 4 Marks)</li> </ul> </li> <li>1. The Personal Protective Equipment (PPE) / protective devices made available for individual or collective use of the workers likely to be affected by the hazards of the workplace or process.</li> <li>2. Not to allow any worker to work in an unsafe condition, nor with unsafe</li> </ul>   |   | 29           | Dimbhe                        | 5 MW                           |                 |  |
| <ul> <li>a) Describe any four safe practices for Hydro Power Plants.</li> <li>Ans: Following are the safe practices:-         <ul> <li>(Any four point expected: 1 Mark each, Total : 4 Marks)</li> </ul> </li> <li>1. The Personal Protective Equipment (PPE) / protective devices made available for individual or collective use of the workers likely to be affected by the hazards of the workplace or process.</li> <li>2. Not to allow any worker to work in an unsafe condition, nor with unsafe</li> </ul>   |   |              |                               |                                |                 |  |
| <ul> <li>a) Describe any four safe practices for Hydro Power Plants.</li> <li>Ans: Following are the safe practices:-         <ul> <li>(Any four point expected: 1 Mark each, Total : 4 Marks)</li> <li>The Personal Protective Equipment (PPE) / protective devices made available for individual or collective use of the workers likely to be affected by the hazards of the workplace or process.</li> <li>Not to allow any worker to work in an unsafe condition, nor with unsafe</li> </ul> </li> </ul>   | Q. 2  | Attempt any  | THREE of the following        |                                | 12 Marks        |  |
| <ul> <li>(Any four point expected: 1 Mark each, Total : 4 Marks)</li> <li>1. The Personal Protective Equipment (PPE) / protective devices made available for individual or collective use of the workers likely to be affected by the hazards of the workplace or process.</li> <li>2. Not to allow any worker to work in an unsafe condition, nor with unsafe</li> </ul>   |   | Describe any | four safe practices for Hydro | o Power Plants.                |                 |  |
| <ol> <li>The Personal Protective Equipment (PPE) / protective devices made available for<br/>individual or collective use of the workers likely to be affected by the hazards of the<br/>workplace or process.</li> <li>Not to allow any worker to work in an unsafe condition, nor with unsafe</li> </ol>  | Ans:  | Following ar | e the safe practices:-        |                                |                 |  |
| <ul><li>individual or collective use of the workers likely to be affected by the hazards of the workplace or process.</li><li>2. Not to allow any worker to work in an unsafe condition, nor with unsafe</li></ul>  |   |              | ( Any four point exp          | pected: 1 Mark each, Total : 4 | Marks)          |  |
| 2. Not to allow any worker to work in an unsafe condition, nor with unsafe  |   |              |                               |                                |                 |  |
|   |   | workp        | lace or process.              | - · ·                          |                 |  |
|   |   |              | 5                             | rk in an unsafe condition,     | nor with unsafe |  |



Subject Code: 22327

### WINTER– 2019 Examinations Model Answer

Page 6 of 28

- 3. Sufficient number of Supervisors shall be appointed for adequate and constant supervision at all times and in all workplaces
  - 4. All workers are protected from the hazards, arising out of their work or due to the work carried out by others, in the vicinity
  - 5. Safety training shall be provided to all employs Appoint a Safety Officers with the qualifications and experience
  - 6. Safety posters, slogan competition, special meetings and talks shall be organized.
  - 7. Emergency action plan should be ready to deal with fire and explosion
  - 8. Power plant should be protected against lightning stroke i.e. use appropriate type of lightning arrestor.
  - 9. Barricades, warning sign, safety posters should be provided to hazards and important locations
  - 10. Station should have at least two independent ways to exit. If one route becomes inaccessible, an alternative emergency escape route should always be available. Adequate lighting is essential for emergency escapes.
  - 11. During flood there should be provision of automatically stop the hydro plant.
  - 12. Plant should be inspected from OSHA and NFPA organization

### OR

Following are the different protection provided to HPP for safety:-

### 1. Fore bay:-

It serves the following function is-

- It store rejected water immediately when load on turbine reduces so it avoid water <u>hammer effect</u> in penstock and protect the penstock.
- It avoids cavity effect in penstock when load on turbine increases (Because it immediately supplies the water).
- $\succ$  It acts as buffer storage of water during flooding which increases the safety of dam.

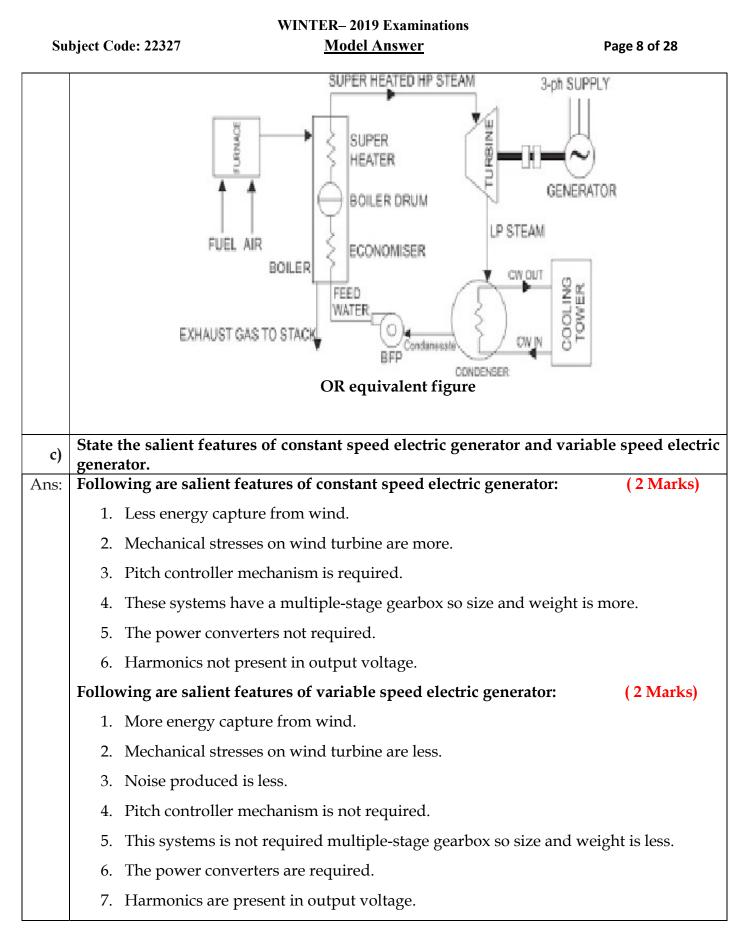
## 2. Trash rack (Screen/ Booms):-

- It avoids entry of debris (solid particles, large fish, and ice) going towards the turbine.
- > It avoids choke up of penstock and damage to turbine.



### WINTER-2019 Examinations **Model Answer** Subject Code: 22327 Page 7 of 28 3. Spillways: - $\triangleright$ It discharge excess water from reservoir when the water exceeds the storage capacity of reservoir. > It avoids damage to dam due to excess pressure of water. $\succ$ It acts as a safety value to the dam. 4. Protection provided to penstock: Surge Tank or fore bay Automatic butterfly valve $\blacktriangleright$ Air valve 5. Surge tank:-It protects penstock from water hammer effect when load on turbine reduces $\geq$ (Because it immediately stores the rejected water). > It avoids cavity effect in penstock when load on turbine increases (Because it immediately supplies the water). b) Draw a neat layout of typical Thermal power station and label it. Neat layout of typical Thermal power station : (4 Marks) Coal To chimney Storag Flue gases Cool eheate handing Flue gases plant 3-phase supply Feed water Economiser ♣ Ast Boiler Super Ans: Generator 11111 11111 Turbin Storage heater Flue gases Exhaust Steam **High pressure** steam heater Condensate Boiler fe extraction pump pump Condenser Low presser heater Circulation water pump Cooling tower River or canal **OR** equivalent figure





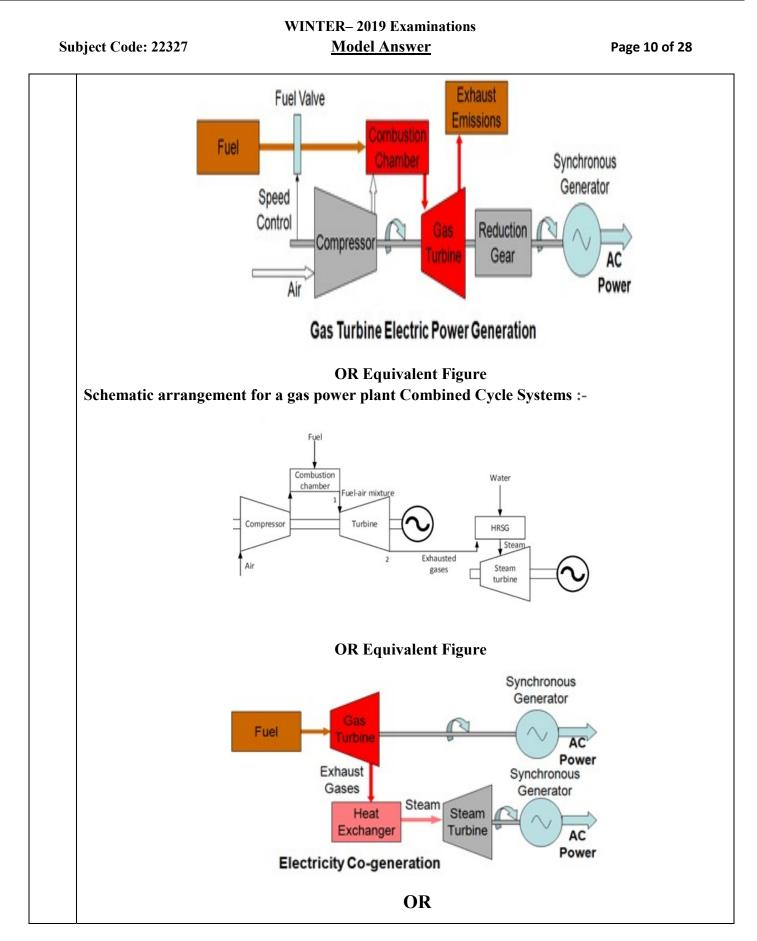


### WINTER-2019 Examinations **Model Answer**

| Su   | bject Code: 22327       | <b>Model Answer</b>                   | Page 9 of 28                         |
|------|-------------------------|---------------------------------------|--------------------------------------|
| d)   | List any four causes of | f faults on grid system.              |                                      |
| Ans: | Following are the cause | ses of faults on grid system or e     | -                                    |
|      | · · ·                   | FOUR Point expected : 1 Mark of       |                                      |
|      | 1. Major imbalanc       | e between generation and consu        | mption.                              |
|      | 2. Low frequency,       | due to some faults the frequency      | / mismatches then, there is          |
|      | possibility of fa       | ilure of power grid.                  |                                      |
|      | 3. Due to breaking      | g of conductor or due to short cire   | cuit between two conductors fault    |
|      | occurs which le         | eads to failure of grid.              |                                      |
|      | 4. Power surges ca      | auses rapid overheating tends to      | lead failure of grid.                |
|      | 5. Minor fault in h     | igh voltage equipment's if not at     | tended over a period of time results |
|      | in a total break        | down of equipment suddenly ca         | using grid failure.                  |
|      | 6. Illegal utilizatio   | n of electricity (theft of energy) is | s also a major reason for power grid |
|      | failure.                |                                       |                                      |
|      | 7. Ageing of powe       | er equipment's have higher failur     | e rates increases the risk of        |
|      | frequent break          | down.                                 |                                      |
|      | 8. Due to failure o     | f grid connected one of the gener     | ator units suddenly.                 |
|      | Then load is sh         | nifted to other generator causes ca   | ascade tripping due to over          |
|      | loading.                |                                       |                                      |
|      | 9. Due to ineffectiv    | ve power delivery planning, co-c      | ordination, supervision and control  |
|      | over generatior         | n system causes failure of grid (D    | ue to ineffective work of LDC).      |
| Q.3  | Attempt any THREE of    | 0                                     | 12 Marks                             |
| a)   |                         | n of gas turbine power plant and      |                                      |
| Ans: | Block diagram of gas    | turbine power plant:-                 | ( 4 Marks)                           |
|      |                         | Regenerator                           |                                      |
|      | •                       | - <u>888</u>                          |                                      |
|      |                         | Fuel Combustion gas                   |                                      |
|      |                         | chamber                               | ator                                 |
|      | Compressor              | Gas<br>Turbine                        | )—(M)                                |
|      |                         |                                       | starting<br>motor                    |
|      | Filter                  | Gas turbine power plant               |                                      |
|      | Air <sup>l</sup> intake |                                       | OR Equivalent Figure                 |

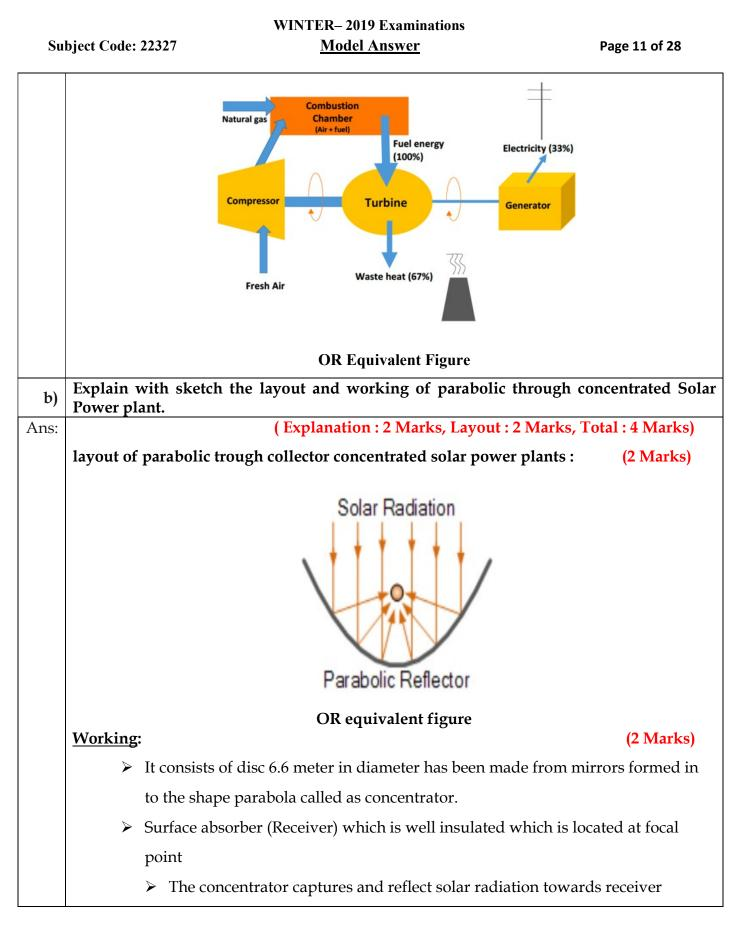


### MAHARASHTRA STATE BOARAD OF TECHNICAL EDUCATIOD (Autonomous) (ISO/IEC-27001-2005 Certified)

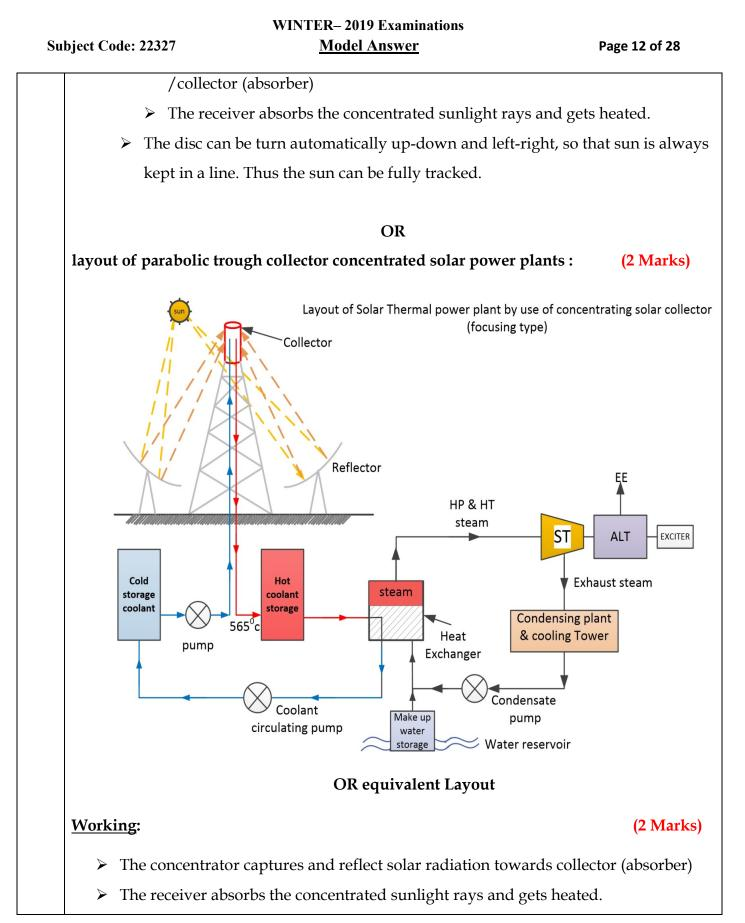




### MAHARASHTRA STATE BOARAD OF TECHNICAL EDUCATIOD (Autonomous) (ISO/IEC-27001-2005 Certified)



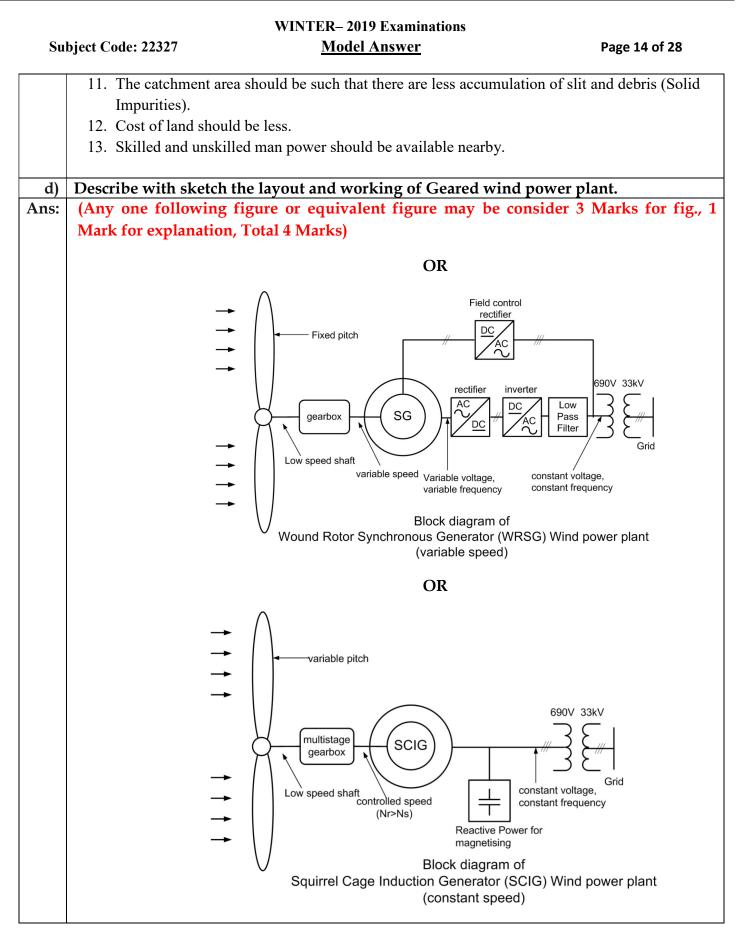




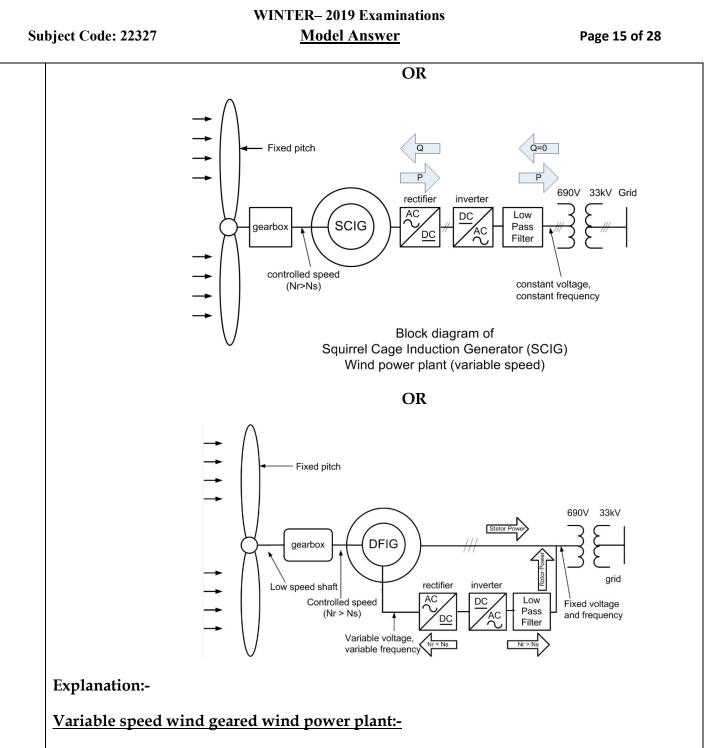


| Sub       | ject C           | ode: 22327 <u>Model Answer</u>  | Page 13 of 28         |
|-----------|------------------|---|-----------------------|
|           | >                | The secondary fuel (coolant or working fluid) is passed through   | a collector.          |
|           |                  | Transferring its heat energy to a working fluid.  |                       |
|           | $\triangleright$ | This coolant gets heated to a very high temperature.  |                       |
|           | $\triangleright$ | This hot coolant is stored in transport-storage system (a portion   | of the thermal        |
|           |                  | energy is stored for later use).Thus solar energy can be used even not available  | en when sun rays are  |
|           |                  | Then hot coolant is passed through heat exchanger (steam gene   | rator) where steam    |
|           |                  | at high temperature and high pressure is generated.   |                       |
|           | $\triangleright$ | This secondary fuel (coolant or working fluid) is re-circulated a   | gain and again.       |
|           | $\triangleright$ | This steam at high temperature and high pressure is used to ru  | n the steam turbine.  |
|           | $\triangleright$ | Steam turbine is coupled with alternator which converts mecha   | nical power to        |
|           |                  | electrical energy   | -                     |
|           |                  | Exhaust steam is condensate in condenser.   |                       |
| · · · · · |                  | any four factors for selection of hydro power plant.<br>ving Factors to be kept while site selecting for Hydro power plant:<br>( Any FOUR Point Expected : 1 Mark each Poir | nt, Total 4 Marks)    |
|           | 1.               | It should be located where high rain fall occurs.   |                       |
|           | 2.               | A large catchments area must be available to store water.   |                       |
|           | 3.               | It should be located as far as possible in hilly area to reduce construction water reservoir.   | on cost of dam and    |
|           | 4.               | Stored water should have a reasonable head (Potential Energy).  |                       |
|           | 5.               | There should be easy access towards the site.   |                       |
|           | 6.               | Land should have high bearing capacity to reduce the construction cost foundation of machinery.   | of dam and for better |
|           | 7.               | Power plant should be located as far as possible near load center to reduce cost and losses in it.  | uce transmission line |
|           | 8.               | During the construction of dam, it should be possible to divert the strea   | m of river.           |
|           | 9.               | The Area should be free from earthquake and natural hazards.  |                       |
|           | 10.              | It is necessary to see that water is of good quality (i.e.no chemical impupolluted water may cause corrosion.   | urities) because      |









Because the actual wind speeds are variable, the generator cannot generate electrical power with fixed voltage and frequency magnitude. As a result, they should be connected to the power grid through AC-DC-AC conversion by power converters. That is, the generated AC power (with variable frequency and magnitude) is first rectified into fixed DC and then converted back into AC power (with fixed frequency and magnitude).



### WINTER-2019 Examinations Subject Code: 22327 **Model Answer** Page 16 of 28 Constant speed wind geared wind power plant:-A gearbox is typically used in a wind turbine to increase rotational speed from a low-speed rotor to a higher speed electrical generator. A common ratio is about 90:1, with a rate 16.7 rpm input from the rotor to 1,500 rpm output for the generator. Q.4 Attempt any THREE of the following 12 Marks Explain the purpose of shielding and reflector in a nuclear reactor. a) **Purpose of shielding in Nuclear Power Plant:** (2 Marks) Ans: Shielding is provided to absorb alpha, beta particles and gama rays which are produced during nuclear chain reaction (fission process) The function of shielding is to protect environment, humans and animals from the harmful radioactive radiation pollution before they are emitted to atmosphere. Purpose of reflector in a nuclear reactor: (2 Marks) > The function of reflector is to reflect back the neutrons which are leaving from the core. Explain with layout diagram; the construction and working of solar photo voltaic (PV) b) power plant. Diagram of solar photovoltaic power plant : Ans: (Layout : 2 Marks & working : 2 Marks, Total : 4 Marks) SUN RAYS DC LOAD PANAL SUPPORTING STAND BATTRIES CHARGE INVERTER CONTROLLER SOUTH FACING SOLAR PV PANEL [12V,24V,36V] STEP UP TRANSFORMER AC LOAD **OR Equivalent Figure** Working:-1. Photovoltaic cell panel: Its function is to convert sunrays directly into DC electricity.



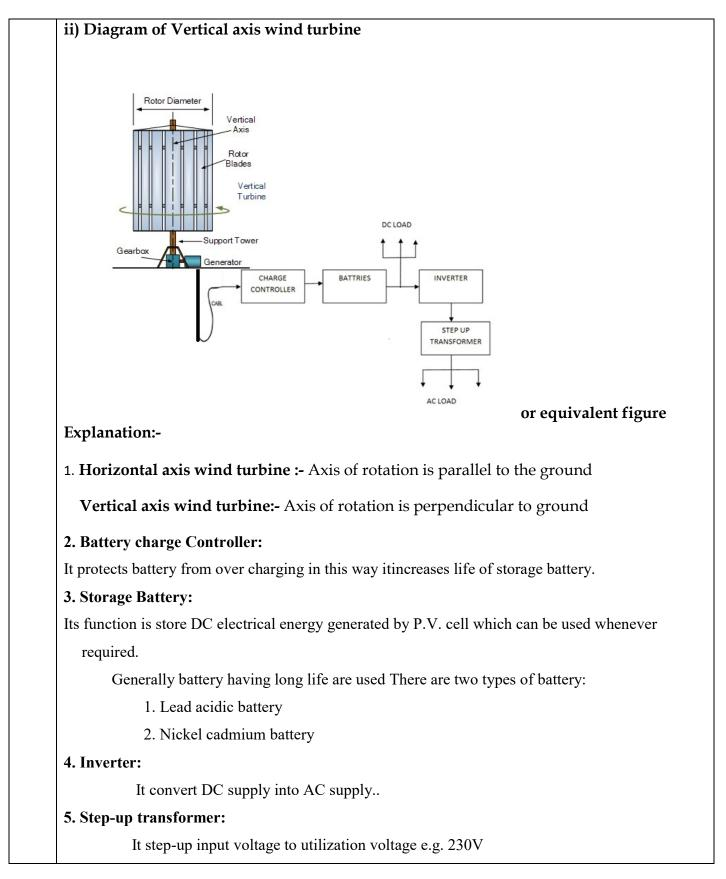
### WINTER-2019 Examinations Subject Code: 22327 **Model Answer** Page 17 of 28 2.Battery charge Controller: It protects battery from over charging and it prevents battery from over discharging. In this way it increases life of storage battery. (OR a charge controller is needed to ensure the battery is neither over nor under-charged) **3.Storage Battery:** Its function is store DC electrical energy generated by P.V. cell which can be used whenever required. 4.Inverter: It converts DC supply into AC supply. 5. Step-up transformer: It step-up input voltage to utilization voltage e.g. 230V Describe the layout and working of the horizontal and vertical axis small wind **c**) turbines. (Following figure or equivalent figure may be consider 3 Marks for fig., 1 Mark for Ans: explanation, Total 4 Marks) i) Diagram of Horizontal axis wind turbine Rotor Blade Gearbox Rotor Diameter Generator Ŧ Wind -orizontal Direction Axis DC LOAD PANAL SUPPORTING Horizontal Turbine CHARGE BATTRIES INVERTER CONTROLLER STEP UP TRANSFORMER ACLOAD or equivalent figure



Subject Code: 22327

### WINTER– 2019 Examinations Model Answer

Page 18 of 28





| Su   | WINTER- 2019 Examinationsoject Code: 22327Model AnswerPage 19 of 28   |
|------|---|
| d)   | Define : (i) Max Demand (ii) Average Demand (iii) Plant capacity factor (iv) Plant use factor   |
| Ans: | (Each definition 1 mark ,Total 4 Marks)<br>i) Maximum Demand: (1 Mark)<br>It is the maximum load which a consumer uses at a particular time period out of his total |
|      | connected load.   |
|      | ii) Average Demand :- (1 Mark)  |
|      | Daily Average Demand $= \frac{\text{Number of units generated (KWH) in one day}}{\text{Number of hours in a day (24 hours)}}$<br>OR                                 |
|      | Monthly Average Demand = $\frac{Number of units generated (KWH) in month}{Number of hours in a month}$  |
|      | OR  |
|      | Yearly Average Demand = $\frac{\text{Number of units generated (KWH) in one Year}}{\text{Number of hours in one year}}$   |
|      | iii) Plant capacity factor: (1 Mark)  |
|      | "The net capacity factor of a power plant is the ratio of its actual output over a period   |
|      | of time, to its potential output if it were possible for it to operate at full nameplate capacity indefinitely.   |
|      | OR  |
|      | It is the ratio of actual energy produced (generated) to the maximum possible energy  |
|      | that could have been produced (generated) during a given period.  |
|      | OR  |
|      | Plant Capacity Factor = $\frac{\text{Energy that is produced}}{\text{Maxium energy that can be produced}}$  |
|      | Plant Capacity Factor = Average demand<br>Plant Capacity  |
|      | OR  |



| Su  | bject Code:   | : 22327   | WINTER– 2019 Examinations<br><u>Model Answer</u>  | Page 20 of 28  |
|-----|---|---|---|--|
|     | Pl  | ant capacity factor   | $\mathbf{r} = \frac{\text{Actual energy gene}}{\text{Maximum possible energy (KWH) that}}$  |  |
|     | iv) Plant   | use Factor:-<br>The definitior  | n such that the ratio becomes the ar  | ( 1 Mark)<br>nount of energy <b>used</b> divided by the  |
|     |   | maximum possible  | to be <b>used</b> .   |  |
|     |   | It is the   | e ratio of number of unit (kWh)   | generated to the product of plan   |
|     |   |   |   |  |
|     |   | capacity and the nu   | mber of hours for which plant was   | in operation.  |
|     |   |   | OR  |  |
|     |   | i.e plat  | $nt use \ factor = \frac{Station \ output \ i}{Plant \ capacity \times ho}$   | in kWh   |
|     |   |   | <i>Plant capacity</i> ×ho   | ours of use  |
|     |   |   |   |  |
|     |   |   |   |  |
| e)  |   |   | eak load power plants.  |  |
| ns: | ( Any Fou   | ur Point expected :   | a 1 Mark each point, Total 4 Ma   | rks)   |
|     |   |   |   |  |
|     | Sr.No.  | Points  | Base load plant   | Peak load plant  |
|     | <b>Sr.No.</b> 1   | Points Definition   | Base load plantThe power plant which  | Peak load plantThe power plant which   |
|     |   |   | The power plant which<br>supplies base load of load   | The power plant which<br>supplies peak load of load  |
|     |   |   | The power plant which<br>supplies base load of load<br>curve is known as base load  | The power plant which<br>supplies peak load of load<br>curve is known as peak  |
|     | 1   | Definition  | The power plant which<br>supplies base load of load<br>curve is known as base load<br>plant   | The power plant which<br>supplies peak load of load<br>curve is known as peak<br>load plant  |
|     |   | Definition Generating   | The power plant which<br>supplies base load of load<br>curve is known as base load  | The power plant which<br>supplies peak load of load<br>curve is known as peak  |
|     | 1   | Definition<br>Generating<br>capacity  | The power plant which<br>supplies base load of load<br>curve is known as base load<br>plant<br>High   | The power plant which<br>supplies peak load of load<br>curve is known as peak<br>load plant<br>Low   |
|     | 1<br>2<br>3   | Definition<br>Generating<br>capacity<br>Firm capacity   | The power plant which<br>supplies base load of load<br>curve is known as base load<br>plant<br>High<br>High   | The power plant which<br>supplies peak load of load<br>curve is known as peak<br>load plant<br>Low   |
|     | 1   | Definition<br>Generating<br>capacity  | The power plant which<br>supplies base load of load<br>curve is known as base load<br>plant<br>High   | The power plant which<br>supplies peak load of load<br>curve is known as peak<br>load plant<br>Low<br>Low<br>Only during peak load   |
|     | 1<br>2<br>3<br>4  | Definition<br>Generating<br>capacity<br>Firm capacity<br>Working Hours  | The power plant which<br>supplies base load of load<br>curve is known as base load<br>plantHighHigh24 hours   | The power plant which<br>supplies peak load of load<br>curve is known as peak<br>load plant<br>Low<br>Low<br>Only during peak load<br>hours  |
|     | 1<br>2<br>3   | Definition<br>Generating<br>capacity<br>Firm capacity   | The power plant which<br>supplies base load of load<br>curve is known as base load<br>plantHighHigh24 hoursBoth quick & more starting   | The power plant which<br>supplies peak load of load<br>curve is known as peak<br>load plant<br>Low<br>Low<br>Only during peak load<br>hours<br>Quick starting time power   |
|     | 1<br>2<br>3<br>4  | Definition<br>Generating<br>capacity<br>Firm capacity<br>Working Hours  | The power plant which<br>supplies base load of load<br>curve is known as base load<br>plantHighHigh24 hoursBoth quick & more starting<br>time power plant can be  | The power plant which<br>supplies peak load of load<br>curve is known as peak<br>load plant<br>Low<br>Only during peak load<br>hours<br>Quick starting time power<br>plant are selected as a peak  |
|     | 1<br>2<br>3<br>4  | Definition<br>Generating<br>capacity<br>Firm capacity<br>Working Hours  | The power plant which<br>supplies base load of load<br>curve is known as base load<br>plantHighHigh24 hoursBoth quick & more starting<br>time power plant can be<br>selected as a base load plant   | The power plant which<br>supplies peak load of load<br>curve is known as peak<br>load plant<br>Low<br>Low<br>Only during peak load<br>hours<br>Quick starting time power   |
|     | 1<br>2<br>3<br>4<br>5   | Definition<br>Generating<br>capacity<br>Firm capacity<br>Working Hours<br>Starting time   | The power plant which<br>supplies base load of load<br>curve is known as base load<br>plantHighHigh24 hoursBoth quick & more starting<br>time power plant can be  | The power plant which<br>supplies peak load of load<br>curve is known as peak<br>load plant<br>Low<br>Low<br>Only during peak load<br>hours<br>Quick starting time power<br>plant are selected as a peak<br>load plant   |
|     | 1<br>2<br>3<br>4<br>5<br>6  | Definition<br>Generating<br>capacity<br>Firm capacity<br>Working Hours<br>Starting time<br>Load factor  | The power plant which<br>supplies base load of load<br>curve is known as base load<br>plantHighHigh24 hoursBoth quick & more starting<br>time power plant can be<br>selected as a base load plantHigh                                       | The power plant which<br>supplies peak load of load<br>curve is known as peak<br>load plant<br>Low<br>Dolly during peak load<br>hours<br>Quick starting time power<br>plant are selected as a peak<br>load plant<br>Low  |
|     | $ \begin{array}{c} 1\\ 2\\ 3\\ 4\\ 5\\ 6\\ 7 \end{array} $  | Definition<br>Generating<br>capacity<br>Firm capacity<br>Working Hours<br>Starting time<br>Load factor<br>Capacity Factor                     | The power plant which<br>supplies base load of load<br>curve is known as base load<br>plantHighHigh24 hoursBoth quick & more starting<br>time power plant can be<br>selected as a base load plantHighHighHighLarge capacity hydro, thermal, | The power plant which<br>supplies peak load of load<br>curve is known as peak<br>load plant<br>Low<br>Low<br>Only during peak load<br>hours<br>Quick starting time power<br>plant are selected as a peak<br>load plant<br>Low<br>Low   |
|     | $     \begin{array}{c}       1 \\       2 \\       3 \\       4 \\       5 \\       \hline       6 \\       7 \\       8 \\       8       \end{array} $ | Definition<br>Generating<br>capacity<br>Firm capacity<br>Working Hours<br>Starting time<br>Load factor<br>Capacity Factor<br>Plant use factor | The power plant which<br>supplies base load of load<br>curve is known as base load<br>plantHighHigh24 hoursBoth quick & more starting<br>time power plant can be<br>selected as a base load plantHighHighHigh                               | The power plant which<br>supplies peak load of load<br>curve is known as peak<br>load plant<br>Low<br>Low<br>Only during peak load<br>hours<br>Quick starting time power<br>plant are selected as a peak<br>load plant<br>Low<br>Low<br>Low<br>Small capacity storage<br>hydro, pumped storage |
|     | $     \begin{array}{c}       1 \\       2 \\       3 \\       4 \\       5 \\       \hline       6 \\       7 \\       8 \\       8       \end{array} $ | Definition<br>Generating<br>capacity<br>Firm capacity<br>Working Hours<br>Starting time<br>Load factor<br>Capacity Factor<br>Plant use factor | The power plant which<br>supplies base load of load<br>curve is known as base load<br>plantHighHigh24 hoursBoth quick & more starting<br>time power plant can be<br>selected as a base load plantHighHighHighLarge capacity hydro, thermal, | The power plant which<br>supplies peak load of load<br>curve is known as peak<br>load plant<br>Low<br>Dolly during peak load<br>hours<br>Quick starting time power<br>plant are selected as a peak<br>load plant<br>Low<br>Low<br>Low<br>Low<br>Small capacity storage                         |



# WINTER- 2019 Examinations

Subject Code: 22327

**Model Answer** 

Page 21 of 28

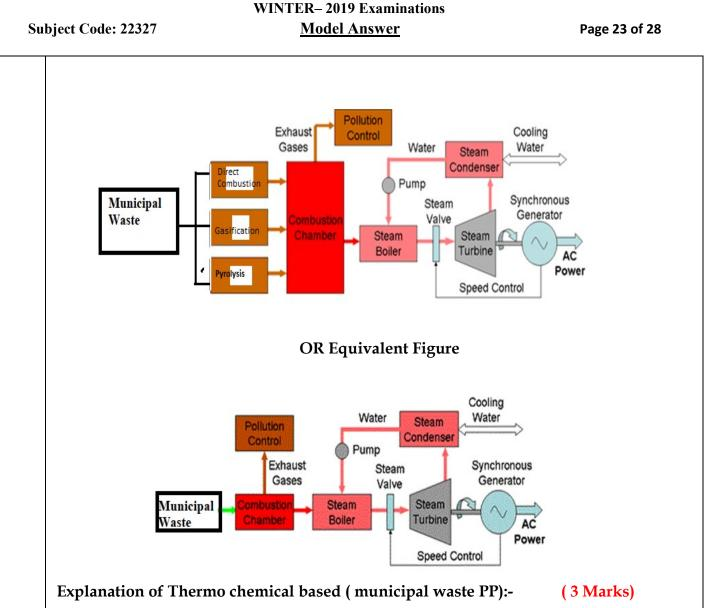
| Q.5  | Attempt any TWO of the following  | 12 Marks           |
|------|---|--------------------|
| a)   | State the types of radioactive wastes generated in a nuclear power sta                            | tion. Explain the  |
| ,    | nethods employed for their disposal.  |                    |
| Ans: | > Types of radioactive waste:   |                    |
|      | The waste produced in nuclear power plant is in the form of :-                                    |                    |
|      | 1. Solid Waste  |                    |
|      | 2. Liquid Waste   |                    |
|      | 3. Gases Waste  |                    |
|      | . Solid Waste Disposal:- (2   | 2 Marks)           |
|      | Solid wastes removed from the reactor are very hot and radioactive.                               |                    |
|      | <ul><li>Solid waste is filled in a sealed container.</li></ul>                                    |                    |
|      | ➢ And is kept under water for 5 to 10 years under supervision to reduces its                      | temperature.       |
|      | > The solid waste container is buried deeply in the ground by making tunne                        | el, however the    |
|      | area must be unused land, away from populated area and there is less rain                         | fall in that area. |
|      | OR  |                    |
|      | ➢ Solid waste is filled in a sealed container and is disposed off away from s                     | ea shore.          |
|      | OR  |                    |
|      | ➢ Many times old and unused coal mines, salt mines, can be used for waste                         | disposal           |
|      | 2. Liquid Waste Disposal:-  | ( 2 Marks)         |
|      | > The liquid waste is diluted to a sufficient level by adding large quantity of                   | f water.           |
|      | The liquid waste after analysis (concentration of radioactive material are sealed in a container. | measured.) is      |
|      | > Then it is disposal off into the sea several kilometers away from sea shore                     | е.                 |
|      | 3. Gaseous Waste Disposal:-   | ( 2 Marks)         |
|      | ➢ Gaseous wastes are generally diluted with adding air.   |                    |
|      | And passed through high efficiency filter.  |                    |
|      | Then passed through radiation monitoring system.  |                    |
|      | ➢ In this system concentration of radioactive material are measured.                              |                    |
|      | <ul><li>If it is safe then released to atmosphere at high level through large</li></ul>           | height chimney.    |
|      |   |                    |



|      | WINTER-2019 Examinations  |
|------|---|
| Su   | bject Code: 22327 <u>Model Answer</u> Page 22 of 28   |
| b)   | State the functions of the following parts of hydroelectric power station: (i) Reservoir<br>(ii) Tailrace (iii) Spillway (iv) Surge tank (v) Forebay (vi) Turbine |
| Ans: | (Each definition : 1 Mark each, Total 6 Marks)  |
|      | (i) Function of Reservoir:- (1 Marks)   |
|      | Its function is to store the water during rainy season and supplies the same throughout the year.   |
|      | ii) Function Tail race:- (1 Marks)  |
|      | To carry the water leaving from turbine.  |
|      | iii) Spillways: - (1 Marks)   |
|      | <ul> <li>Its function is to discharge excess water from reservoir when the water exceeds</li> </ul>   |
|      | the storage capacity of reservoir.  |
|      | ➢ It avoids damage to dam due to excess pressure of water.  |
|      | ➤ It acts as a safety valve to the dam.   |
|      | iv) Surge Tank:- (1 Marks)  |
|      | > It protects penstock from water hammer effect when load on turbine reduces.   |
|      | It avoids cavity effect in penstock when load on turbine increases.   |
|      | v) Fore bay:- (1 Marks)   |
|      | Fore bay stores more quantity of water at intake.   |
|      | <ul><li>It performs the function of surge tank for small and medium head power plant.</li></ul>   |
|      | vi) Turbine: (1 Marks)  |
|      | It function is to convert kinetic energy of water into mechanical energy.   |
| c)   | Explain with sketch; the layout of a thermo chemical based (municipal waste) power plant.   |
| Ans: | (Explain 3 Marks and layout 3 Marks, Total 6 Marks)   |
|      | Layout of a thermo-chemical based power plant: (3 Marks)  |
|      | Exhaust<br>Gases  |



### MAHARASHTRA STATE BOARAD OF TECHNICAL EDUCATIOD (Autonomous) (ISO/IEC-27001-2005 Certified)



In this process dry municipal waste (biomass fuels) is converted to produce gas, liquid fuels or oil by thermo chemical conversion Thermo-Chemical conversion are of following ways:-

- 1. Direct combustion
- 2. Gasification
- 3. Pyrolysis

Which can be used to produce heat energy. This heat energy is used to produce high pressure and high temperature steam. This steam is used to run the steam turbine. Steam turbine is coupled with generator to produce electrical energy.



## WINTER-2019 Examinations

Subject Code: 22327

**Model Answer** 

Page 24 of 28

| Q.6  | Attempt any TWO of the following 12 Marks   |  |  |
|------|---|--|--|
| a)   | Explain with sketches the construction and working of the Pelton turbine used for high  |  |  |
| ,    | head power plant.   |  |  |
| Ans: | ( Diagram : 2 Marks, Construction : 2 Marks & Working : 2 Marks, Total 6 Marks)   |  |  |
|      | Diagram of Pelton Wheel:- (2 Marks)   |  |  |
|      | Splitter<br>Water jet<br>Fixed nozzle   |  |  |
|      | OR equivalent Sketch  |  |  |
|      | Construction :( 2 Marks)The various parts of the Pelton turbine are:  |  |  |
|      | 1. Nozzle and Flow Regulating Arrangement (Spear)   |  |  |
|      | Nozzle is used to increase the kinetic energy of the water that is going to strike the buckets or vanes attached to the runner.                           |  |  |
|      | The quantity of water that strikes the buckets is controlled the spear. It is a conical needle present in the nozzle automatically in an axial direction. |  |  |
|      | When the spear is move backward the rate of flow of water increases and when it is pushed forward the rate of flow of water decreases.                    |  |  |
|      | 2. Runner and Buckets   |  |  |
|      | Runner is a rotating part of the turbine. It is a circular disc on the periphery of which a number of buckets evenly spaced are fixed.                    |  |  |
|      | The buckets are made by two hemispherical bowl joined together.   |  |  |
|      | The buckets of the Pelton turbine are made up of cast iron, cast steel bronze or stainless steel.   |  |  |
|      | 3. Casing:  |  |  |
|      | The outer covering of the turbine is called casing.   |  |  |
|      |   |  |  |



| Su  | WINTER- 2019 Examinationsoject Code: 22327Model AnswerPage 25 of 28  |  |  |  |  |
|---|--|--|--|--|--|
|   | It prevents the splashing of the water. It protects the runner, runner buckets and<br>other internal parts of the turbine from an external damage. It also acts as a safeguard in<br>the case of any accident occurs. Cast iron or fabricated steel plates are used to make the<br>casing of the Pelton Turbine. |  |  |  |  |
|   | 4. Breaking jet:   |  |  |  |  |
|   | In order to stop the runner in the shortest possible time a small nozzle is provided<br>which directs the jet of water at the back of the vanes. This jet of water used to stop the<br>runner of the turbine is called breaking jet.   |  |  |  |  |
|   | Working of Pelton wheel:( 2 Marks)The water stored at high head is made to flow through the penstock and reaches the   |  |  |  |  |
|   | nozzle of the Pelton turbine.  |  |  |  |  |
|   | The nozzle increases the K.E. of the water and directs the water in the form of jet.   |  |  |  |  |
| The jet of water from the nozzle strikes the buckets (vanes) of the runner. |  |  |  |  |  |
|   | the runner to rotate at very high speed.   |  |  |  |  |
|   | The quantity of water striking the vanes or buckets is controlled by the needle va   |  |  |  |  |
|   | present inside the nozzle.   |  |  |  |  |
|   | The generator is attached to the shaft of the runner which converts the mechani  |  |  |  |  |
|   | energy of the runner into electrical energy.   |  |  |  |  |
| b)  | Describe the features of solid, liquid and gas biomasses as fuel for biomass populant.   |  |  |  |  |
| Ans:  | (2 Marks each ,Total 6 Marks)<br>Features of solid biomasses fuels:-   |  |  |  |  |
|   | 1. Ash is high.  |  |  |  |  |
|   | 2. Low thermal efficiency  |  |  |  |  |
|   | 3. Low calorific value and require large excess air.   |  |  |  |  |
|   | 4. Cost of handling high   |  |  |  |  |
|   | Features of liquid biomasses fuels:-   |  |  |  |  |
|   | 1. High calorific value  |  |  |  |  |
|   | 2. No ash produces   |  |  |  |  |



# WINTER– 2019 Examinations <u>Model Answer</u>

Page 26 of 28

3. Ignite easily

Subject Code: 22327

4. Firing can be controlled easily

### Features of Gaseous biomasses fuels :-

- 1. High calorific value
- 2. No ash produces
- 3. Ignite easily
- 4. Firing can be controlled easily

### OR

### **Biomass fuels:-**

- 1. Bagasse (Sugar cane waste)
- 2. Agriculture residual
- 3. Forestry residual
- 4. Energy trees/crop plantation/energy crops
- 5. Dead trees and tree branches
- 6. Wood processing industrial waste
- 7. Food processing industrial waste
- 8. Horticulture
- 9. Residential, commercial and industrial waste
- 10. Municipal waste
- 11. Hotels, resorts waste
- 12. Peels of fruits
- 13. Coconut shell
- 14. Ground nut shell
- 15. Vegetable waste



| Subject Code: 22327 |   | WINTER– 2019 Examinations<br><u>Model Answer</u> | Page 27 of 28 |  |  |
|---------------------|---|--|---------------|--|--|
| c)                  | station (ii) Energy supplied per year (iii) Demand factor (iv) Diversity factor |  |               |  |  |
| Ans:                | Solutions:  |  |               |  |  |
|                     | i) The maximum  | demand on the power station is <b>30 MW</b>      | ,<br>         |  |  |
|                     | <b>Maximum Demand:</b> 30 x 10 <sup>3</sup> KW (1 M                             |  |               |  |  |
|                     | ii) Energy supplied by the plant in year =                                      |  |               |  |  |
|                     | $= M.D \times$  | $L \cdot F \times 8760$                          |               |  |  |
|                     | $=30 \times 10^{3}$   | $\times 0.50 \times 8760$                        |               |  |  |
|                     | =1314000  | 000  |               |  |  |
|                     | =131400>  | <10 <sup>3</sup> KWh                             | (1 Mark)      |  |  |
|                     | iii)Average Load =  |  |               |  |  |
|                     | $=\frac{Units}{2}$  | enerated in plant<br>8760                        | (1/2 Mark)    |  |  |
|                     | $=\frac{131400}{870}$   | $\frac{0 \times 10^3}{50} = 15 \times 10^3 \ KW$ |               |  |  |
|                     | $=15 \times 10^{3}$   | <i>KW</i>  | (1 Mark)      |  |  |
|                     | iv) Diversity Facto   | r =  |               |  |  |
|                     | Sum   | of individual consumer M.D                       | (1/2 Mark)    |  |  |
|                     | = <u>Maximur</u>  | of individual consumer M.D                       | (4/2 Mark)    |  |  |
|                     | $=\frac{10^3 (25-30)}{30}$  | $\frac{(+10+5+7)}{(\times10^3)}$                 |               |  |  |
|                     | = 1.5666 -  |  | (1 Mark)      |  |  |



# WINTER- 2019 Examinations<br/>Model AnswerPage 28 of 28v) Demand Factor = $= \frac{Maximum Demand}{Install Capacity of the power Station}$ $= \frac{30 \times 10^3}{40 \times 10^3}$ = 0.75= 75 %

-----END------END------